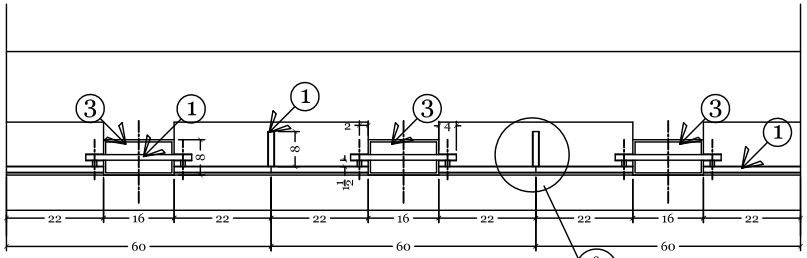

1/A1 PLAN

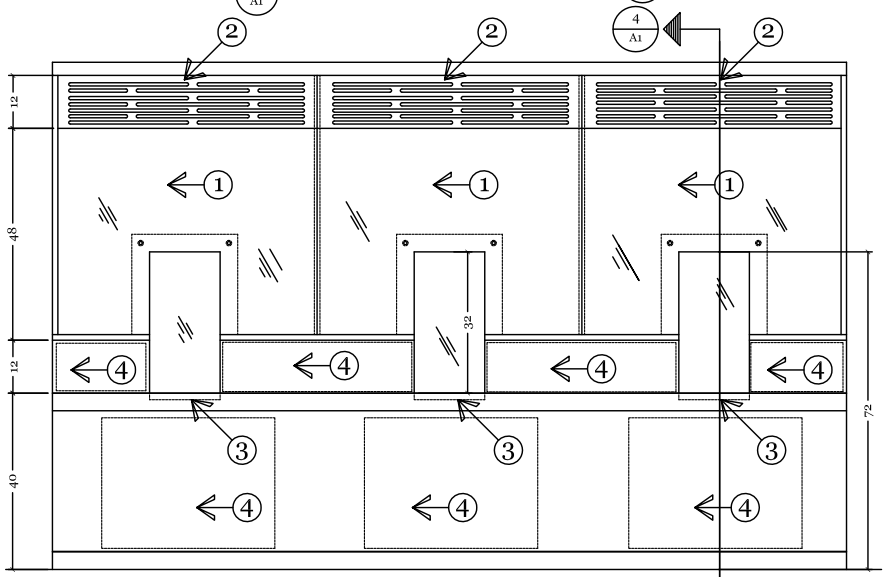

2/A1 ELEVATION

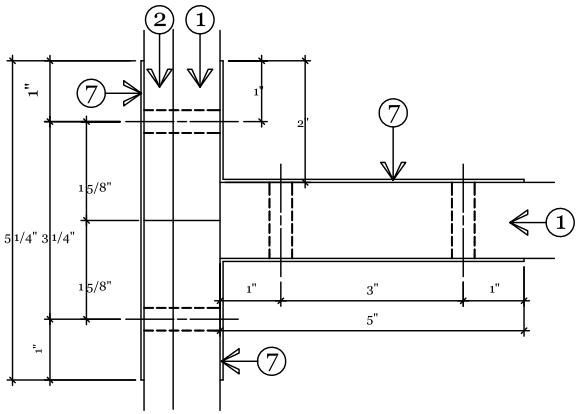

3/A1 ENLARGED CONNECTION DETAIL

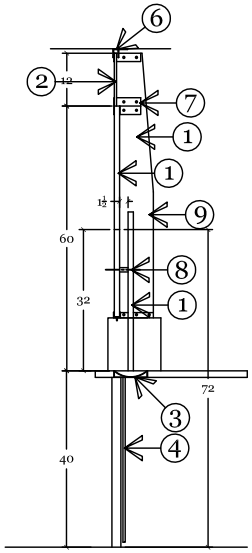

4/A1 SECTION

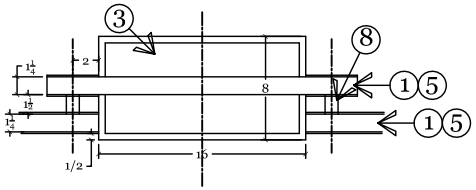

5/A1 ENLARGED TRANSACTION AREA

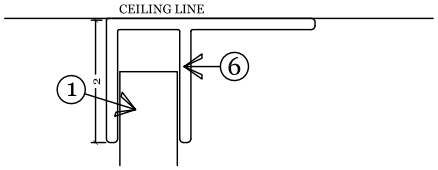

6/A1 HEAD ATTACHMENT (OPTIONAL)

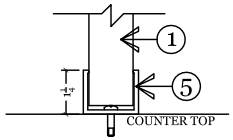

7/A1 U-CHANNEL DETAIL

CONNECTION OF GLASS TO MILLWORK

DRAWING NOTES:

1. BULLET RESISTANT ACRYLIC OR ACRYLIC/POLYCARBONATE COMPOSITE. AVAILABLE IN PROTECTION LEVELS 1,2,3.
2. ½ ACRYLIC SLOT LOUVERS.
3. 18 GUAGE BRUSHED STAINLESS STEEL DEAL TRAYS. AVAILABLE SURFACE MOUNTED OR RECESSED (SHOWN). CUSTOM SIZES ARE AVAILABLE.
4. UL RATED BALLISTIC FIBERGLASS FOR UNDERCOUNTER PROTECTION. AVAILABLE IN PROTECTION LEVELS 1,2,3.
5. EXTRUDED ALUMINUM CHANNEL. SIZED TO MATCH THE LEVEL OF ACRYLIC PROTECTION. STANDARD COLORS: ARCHITECTURAL BRONZE AND CLEAR ANODIZED ALUMINUM. CUSTOM COLORS ARE AVAILABLE.
6. ALUMINUM ANGLE OR CHANNEL ATTACHMENT FOR HEAD CONNECTION. (optional)
7. UNIFIYING CLIP SYSTEM FOR RIGID STRUCTURAL CONNECTION. AVAILABLE IN CLEAR POLYCARBONATE OR STAINLESS STEEL.
8. ACRYLIC DOWEL SPACERS.
9. VERTICAL SUPPORT BUTTRESS, SIZED PER SYSTEM HEIGHT. COMPOSED OF BULLET RESISTANT GLAZING TO MATCH THE REST OF SYSTEM.

Project Name:

ARCH WINDOW SYSTEM

TYPICAL DETAILS
COUNTER W/RISERS

Total Security Solutions
170 National Park Drive
Fowlerville, Michigan 48836
517.223.7807 Fax: 517.223.0805

Issue Date:

Revisions

No.	Date	Description

These drawings and all information hereon are of a confidential nature and remain the property of TOTAL SECURITY SOLUTIONS. Any use or reproduction of these drawings for any purpose, except by written permission of TOTAL SECURITY SOLUTIONS is strictly prohibited.

Designed By:

Drawn By:

Checked By:

Sheet Title:

PLAN / ELEVATION

Sheet Number:

A1